



For smooth, uninterrupted presentations, look no further than Epson's series of short-throw projectors. With short-throw projection ability, glare or shadow interference will no longer be a hindrance. Enjoy significant cost-savings as well, with 10,000 hours of lamp life in eco-mode. Complete with user-friendly interactive* features, Epson's short-throw projector series is your ideal choice.









Horizontal Keystone Adjuster*



Multi-PC Projection



PC HDMI tion



Wi-



EB-536Wi



EB-535W/525W/530/520

ENGINEERED FOR BUSINESS

Superb Short-throw Performance

A throw ratio of 0.48 reduces glare and shadow interference, creating seamless presentations.

Enhanced Interactivity Features*

Simply plug-and-play to start writing on the screen with the interactive pen, even without a PC.

Eco-friendly and Cost-efficientSave costs and energy consumption with 10,000 hours of lamp life in eco-mode.







Project large screen sizes even at close range and make your presentations larger-than-life with Epson's short-throw projectors. Featuring versatile projection modes and flexible positioning, you can easily deliver wide projections with minimal shadow interference even within a limited space.



Superb Short-throw Performance

Impressive Screen Size at Close Range

Deliver uninterrupted presentations every time with Epson's short-throw projectors. This projector series boasts a throw ratio as low as 0.48, allowing you to project an 80-inch large screen from just 83cm away.



Epson's short-throw projector



Other projector

Reduced Shadow Interference & Minimised Glare

The short throw distance also significantly reduces glare on the presenter and shadow interference on the screen, making the viewing experience conducive and comfortable for everyone in the room.



Conventional projector with blinding glare on presenter's face

Epson's short-throw projector

Enhanced Interactivity Features*

Interactive Pen

Enliven your presentations with the projector's interactive function. The interactive pen provided effectively turns your screen into a large drawing board. You can freely annotate on projected content, making your presentations lively and highly engaging. The higher pen accuracy and response speed make drawing as instant as writing with a normal marker pen.

By connecting the projector to a PC via USB cable, you can use the interactive pen like a PC mouse to select and control elements on the screen for greater flexibility.



Two interactive pens can be used simultaneously for greater interactivity

PC-free Interactive Functionality

Write on the projector screen like a whiteboard, without a PC input source. With this original feature by Epson, you can annotate on screen without any PC connection to create compelling presentations. The PC-free Interactive mode also allows two people to write simultaneously, with two pens operating at the same time for greater interactivity.



Extend your Interactive Reach

Get more out of your Interactive Pen with the Interactive Pen Extension**. With a longer pen, your interactive experience is enhanced as shadow interference is minimised even when the projector is placed on the table.



"Optional accessory

Ease of Set-up

Projector set-up is simply plug-and-play, with a one-time Auto Calibration and Auto Resolution Adjustment. No driver installation is required except for Mac OS users.



Calibration with interactive pen during setup can be skipped with the new auto calibration feature



Users can advance straight to use the interactive feature with a click of the button

On-screen Projector Operation

With on-screen projector operation, you'll be able to easily operate your projector even if the remote control is not close at hand. Perform basic projector operation functions such as power on, source change, volume adjustment and mute, simply by selecting the icons shown on the screen.

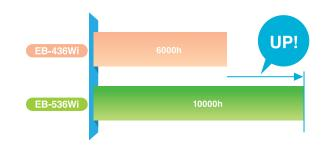




Eco-friendly and Cost-efficient


Longer Lamp Life

With a long lamp life of 10,000 hours in eco-mode, the frequency of costly lamp replacements is reduced, saving you time and money.



Light Optimiser

Save energy consumption and do your part for the environment with the eco-friendly Light Optimiser function. This feature automatically adjusts projection brightness according to image content brightness, giving you power and cost savings. This function can be turned on/off according to your preference.



Flexible Positioning

Effective Use of Space

Epson's short-throw projectors give you greater possibilities for all kinds of creative applications, even in areas with limited space. The projector can be mounted on a wall or set on a desktop and is effective on any surface, be it a flat wall, a whiteboard or even a chalkboard.

This means you can maximise the use of limited classroom or office space by turning any existing board into a projection surface.

Despite the limited space, bright and large projections are still easily achievable.



Projection on a whiteboard



Projection in meeting rooms with space constraint



Paper pinned onto the whiteboard when the projector is switched off



Ease-of-Projection*

The Horizontal Keystone Adjuster and Auto Vertical Keystone features allow you to quickly and intuitively correct any projection image slant due to projector placement angle. Calibration for interactivity is also quick and easy. Simply press the Auto Calibration button for 3 seconds and you can begin to use the interactive pens for your presentation right away.



Remove projector from carrying case**



Keystone correction with Horizontal Keystone Adjuster & Auto Vertical Keystone



One Push Auto Calibration



Begin presentation with interactive functions

- * Only applicable for EB-536Wi.
- ** Carrying case is sold separately

Wide Range of Connectivity

Full Compatibility

Advanced connectivity features mean convenient and hassle-free projections of your presentations. With wide-ranging interfaces, these projectors not only correspond with multiple conventional analogue sources, they are also compatible with HDMI input.



Epson iProjection*

With the iProjection application for both iOS and Android, wireless projection from a smart device is made possible. This feature supports various files and allows you to present your smartphone contents with ease. iProjection also corresponds with your smartphone's touch-screen operations, such as flicking to turn pages and pinching to zoom in or out.



* In iProjection, projector profile search, multi-screen display, distribution function, audio transfer, movie file transfer, interrupt connection disabling and encryption data transfer capabilities are not supported.

USB 3-in-1 Display

Image projection, sound transmission and mouse operation can all be conveniently carried out with a single USB connection, eliminating the hassle of separate and messy cabling.



EasyMP Network Projection

The EasyMP Network Projection enables users to configure both wired and wireless connections with high-quality audio output and conduct meetings simultaneously in up to four different locations.


EasyMP Monitor

The EasyMP Monitor lets you efficiently monitor and configure multiple networked projectors from a single PC. You also have the ability to broadcast messages to all projectors for announcements or emergencies.



Multi-PC Projection

With the control of a host PC, up to 50 terminals can be connected via the multi-PC projection to a single projector. The host PC acts as a moderator, selecting media from up to four PCs or smart devices to be projected simultaneously. With the moderator function, you can maintain control and prevent tampering of what's projected on screen.



Eco Features

- Uses just 0.28W of power in standby mode
- Projector optics employ lead-free lenses
- Unpainted plastic housing reduces the environment impact
- The flame retardants used in the plastic housing do not contain chlorine or bromine
- Light Optimiser function helps to reduce power consumption usage.

Better Products for a Better Future[™]

For more information on Epson's environmental programmes, visit http://global.epson.com/SR/environment.

PARTNERS IN PERFECTION

Short-throw Wall Mount ELPMB45



Arm Length: 1,510mm Weight: approx. 11kg Maximum Load Capacity: 5.5kg Supported Projection Screen Size: 66" - 110" (WXGA model)

Wireless LAN Adaptor ELPAP07



Supports 802.11 b/g/n connection

Compatible with all Epson wireless-enabled projectors

Desktop Document Camera ELPDC20



3kg / 6.6lbs 2 megapixels with 30fps 12X optical zoom 1080p output resolution HDMI digital connectivity



SEE VIBRANT, REALISTIC COLOURS WITH HIGH COLOUR BRIGHTNESS.

A New Specification

Projectors have always had their brightness rated only for white light. However, they may have very different colour brightness levels. The Colour Brightness specification provides a new way for buyers to compare the holistic performance (white and colour light brightness) of projectors to make a more informed decision.



White Brightness 2600 Lumens

What is Colour Brightness?

. Colour Brightness 2600 Lumens

As the term implies, Colour Brightness is a new international standard that states a projector's colour light output in lumens. It measures the brightness of a projector's red, green and blue light.

These are the measurements to look for:

Colour Brightness - Colour Light Output White Brightness - White Light Output



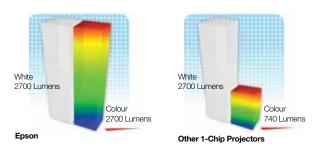
Why Does Colour Brightness Matter?

Even if a projector has high white brightness, it's Colour Brightness could be as low as 1/3 of its white light brightness specification. With a projector that has high Colour Brightness, you'll see vibrant, realistic colours; but if Colour Brightness is low, colours can look dull and dark, skin tones can be reproduced poorly and important details can be lost.



How to Find a Projector's Colour Brightness?

- 1. Look for separate Colour Brightness and white brightness specification.
- 2. Projectors with similar white brightness levels can have vastly different and significantly lower Colour Brightness levels.
- 3. Many manufacturers may not want you to know their projectors are only 1/3 as bright when measuring colour.





* Compared against similarly-priced leading 1-chip DLP® business and education projectors based on NPD data from July 2011 through June 2012 (available from www.npd.com). Colour brightness (colour light output) measured in accordance with IDMS 15.4. Actual colour brightness will vary depending on actual usage conditions. 3LCD® is a registered trademark of Seiko Epson Corporation. DLP® is a registered trademark of Texas Instruments, Inc. and its use here does not imply any affiliation with or endorsement by them.

Colour Brightness 750 Lumens

White Brightness 2700 Lumens

www.epson.com.sg/colourbrightness

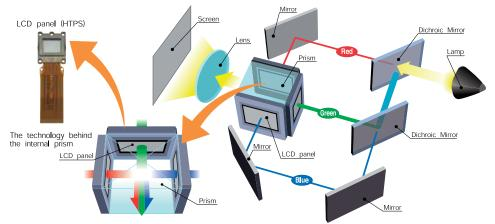
EPSON 3LCD TECHNOLOGY - FOR BRIGHT, FAITHFUL COLOURS

3LCD projectors offer brighter and more accurate colours as they produce different shades and hues by filtering, then mixing beams of the three primary colours (red, green and blue).

In a 3LCD projector, white light is first split into the three beams of primary colours. Each beam is then filtered through its own LCD that will give each individual pixel of the image its exact brightness for each colour. The colour beams are then perfectly recombined in a prism before being projected out as a complete image.

This compares to projectors using single-chip technology that actually project individual colours sequentially by filtering their single white light beam through a colour wheel, and then relying on human colour perception to combine the colours in the viewers' minds.

As a result, 3LCD projectors also offer greater detail, smoother gradations, no "colour breakup" effect, are easier on viewers' eyes, and consume about 25% less power to achieve the same brightness compared to a single-chip projector using a lamp of the same wattage.



3LCD projector: RGB are projected at the same time, which makes the single composite image easy on the eyes.





MODEL NUMBER		EB-536Wi	EB-535W	EB-525W	
Projection Technology		RGB liquid crystal shutter projection system	_		
Specifications of M	··		√= <i>i</i>		
LCD	Size	0.59" with MLA (D8)			
-	Native Resolution	WXGA			
Projection Lens	Type	No Optical Zoom / Focus (Manual)			
1 10,000.011 201.0	F-Number	1.60			
	Focal Length	6.4mm			
	Zoom Ratio	1.0 - 1.35 (Digital Zoom)			
	Throw Ratio	0.48 - 0.65 (Wide - Tele)		Leaven w. F	
Lamp	Туре	215W UHE		200W UHE	
	Life (Normal / Eco)*1	5,000 hours / 10,000 hours			
Screen Size (Project	cted Distance)				
Zoom: Wide / Zoom:	Tele	53" - 116" [0.54 - 1.22 m] / 39" - 86" [0.54 -	1.22 m]		
Brightness ¹²					
White Light Output (Normal / Eco)		3,400lm / 1,900lm 2,800lm / 1,700lm			
Colour Light Output (Normal)		3,400lm		2,800lm	
Contrast Ratio		16,000:1		. ,,,,,,,	
Internal Speaker(s)					
Sound Output		16W Monaural			
	n .	1000 IVIOI Idul di			
Keystone Correction	/II	.70 / .50	1.450/.450		
Vertical / Horizontal		±7°/±5°	±15°/±15°		
Auto Keystone Corre	ction	Yes (Vertical)	N/A		
Connectivity					
Analog RGB Input	D-Sub 15Pin	2 (Blue)			
	Composite	RCA x 1 (Yellow)			
	S-Video	1	·		
Digital Input	HDMI	1			
Audio Input	RCA (White/Red)	Yes			
1	Stereo Mini Jack	2			
USB Input	USB Type A	1 (for USB Memory, USB Document Camera	a. Wireless I AN Firmwara	Update, Copy OSD Settings)	
	USB Type B	1 (for USB Display, Mouse, K/B,			
	OOD TYPE D	Control, Firmware Update, Interactive,	Copy OSD Settings)	ouse, K/B, Control, Firmware Update,	
		Copy OSD Settings)	Jopy Job Jernigs)		
Control I/O	RS-232C	D-Sub 9pin x 1	_'		
CONTROL I/O	Interactive Sync	In x 1; Out x 1	N/A		
Video Output	Monitor Out	1	I		
Audio Output	Stereo Mini Jack	1			
Mic Input	Stereo Mini Jack	1			
Network	Wired LAN	RJ45 x 1 (100Mbps)			
	Wireless LAN	Optional (ELPAP07)			
Interactive Specific	ation				
Interactive Unit					
Supported Screen	Size	53" - 116" [0.54 - 1.22 m] (Zoom: Wide)	N/A		
		40" - 86" [0.54 - 1.22 m] (Zoom: Tele)			
Technology		Infrared	N/A		
Input Devices		Digital Pen (Easy Interactive Pen A and B)	N/A		
Connection To Computer		USB	N/A		
Supports Multiple Input Simultaneously		Yes	N/A		
Calibration		Auto, Manual (25 Points)	N/A		
Pen Unit		, idio, ividi iddi (20 i Oli Ila)	_1		
		161 v 04 man Die (m - in- vol	LNIZA		
Size		161 x 24 mm Dia. (maximum)	N/A		
Weight (Excluding Batteries)		30g	N/A		
Side Button		<u>Yes</u>	N/A		
PC Free Annotation T	- Tool				
Driver Install		No Need	N/A		
Multi Pen Support		Yes	N/A		
Walter or capport		Up To 2 Types Of Pens			
		(Easy Interactive Pen A and B)			
\A/laitalaaauul Eurati	ion	Yes	N/A		
Whiteboard Functi			-		
	nture	5 - 35 °C <41 - 95 °F>			
Operating Tempera	ture	5 - 35 °C <41 - 95 °F> 0 - 3,000 m <0 - 9,843 ft>			
Operating Tempera Operating Altitude					
Operating Tempera Operating Altitude Direct Power On / 0		0 - 3,000 m <0 - 9,843 ft> Yes	econds		
Operating Tempera Operating Altitude Direct Power On / O Start-Up Period		0 - 3,000 m <0 - 9,843 ft> Yes Less than 7 seconds, Warm-up period: 30 s	econds		
Operating Tempera Operating Altitude Direct Power On / O Start-Up Period Cool Down Period	Off	0 - 3,000 m <0 - 9,843 ft> Yes Less than 7 seconds, Warm-up period: 30 sinstant Off	econds		
Operating Tempera Operating Altitude Direct Power On / 0 Start-Up Period Cool Down Period Power Supply Volta	Off	0 - 3,000 m <0 - 9,843 ft> Yes Less than 7 seconds, Warm-up period: 30 s	econds		
Operating Tempera Operating Altitude Direct Power On / 0 Start-Up Period Cool Down Period Power Supply Volta Power Consumptio	Off age on (220 - 240V)	0 - 3,000 m <0 - 9,843 ft> Yes Less than 7 seconds, Warm-up period: 30 sinstant Off 100 - 240 V AC ±10%, 50/60 Hz	econds	Jazawyacaw	
Operating Tempera Operating Altitude Direct Power On / 0 Start-Up Period Cool Down Period Power Supply Volta Power Consumptic Lamp On (Normal / E	Off age on (220 - 240V)	0 - 3,000 m <0 - 9,843 ft> Yes Less than 7 seconds, Warm-up period: 30 sinstant Off 100 - 240 V AC ±10%, 50/60 Hz 298W / 221W	econds	278W / 219W	
Operating Tempera Operating Altitude Direct Power On / 0 Start-Up Period Cool Down Period Power Supply Volta Power Consumptic Lamp On (Normal / Ed	Diff age in (220 - 240V) (cco) (cco)	0 - 3,000 m <0 - 9,843 ft> Yes Less than 7 seconds, Warm-up period: 30 si Instant Off 100 - 240 V AC ±10%, 50/60 Hz 298W / 221W 2.1W / 0.28W	econds	278W/219W	
Operating Tempera Operating Altitude Direct Power On / 0 Start-Up Period Cool Down Period Power Supply Volta Power Consumptic Lamp On (Normal / E	Diff age in (220 - 240V) (cco) (cco)	0 - 3,000 m <0 - 9,843 ft> Yes Less than 7 seconds, Warm-up period: 30 sinstant Off 100 - 240 V AC ±10%, 50/60 Hz 298W / 221W	econds	278W / 219W	
Operating Tempera Operating Altitude Direct Power On / 0 Start-Up Period Cool Down Period Power Supply Volta Power Consumptic Lamp On (Normal / Ed	Diff age in (220 - 240V) (cco) (cco)	0 - 3,000 m <0 - 9,843 ft> Yes Less than 7 seconds, Warm-up period: 30 si Instant Off 100 - 240 V AC ±10%, 50/60 Hz 298W / 221W 2.1W / 0.28W	econds	278W / 219W	

Supplied Accessories

Power Cable: 4.5m Remote Control: Yes, with Alkaline AA Battery

Computer Cable (VGA Cable): 1.8 m (EB-535W/EB-525W)

Interactive Pen x 1 (EB-536Wi) USB cable: 5m (EB-536Wi) Software CD-ROM

Optional Accessories

Spare Lamp: ELPLP87 Air Filter: ELPAF47 Soft Carrying Case: ELPKS66 Wireless LAN Unit: ELPAP07

Quick Wireless Connection USB Key: ELPAP09 ELPKC28 Interactive IR Synchronization (EB-536Wi) ELPKC31 USB Extension Cable

ELPPE02 Pen Extension (EB-536Wi) ELPMB45 Short Throw Wall Mount

EB-536Wi



EB-535W / EB-525W



- 1 Lamp life will vary depending upon mode selected, environmental conditions and usage. Lamp brightness decreases over time.
- decreases over the colour light output) and white brightness (colour light output) and white brightness (white light output) will vary depending on usage conditions. Colour light output measured in accordance with IDMS 15-4; white light output measured in accordance with ISO 21118.

© 2015 Epson India Pvt. Ltd. All Rights Reserved. Reproduction in part or in whole, without the written permission from Epson, is strictly prohibited.

EPSON and EXCEED YOUR VISION are registered trademarks of Seiko Epson Corporation.

All other product names and other company names used herein are for identification purposes only and are the trademarks or registered trademarks of their respective owners.

Epson disclaims any and all rights in those marks. Projected images shown herein are simulations. The actual product design and contents may vary. Specifications are subject to change without notice and may vary between countries. Please check with local Epson offices for more information.

Apple, iPad and iPhone are trademarks of Apple Inc., registered in the U.S. and other countries. App Store is a service mark of Apple Inc.

Android is a trademark of Google Inc.

Information correct as at April 2015

EPSON INDIA PVT. LTD.

12th Floor, The Millenia, Tower A, No.1, Murphy Road, Ulsoor, Bangalore - 560 008. Tel: 080-30515000 Fax: 080-30515005

Regional Offices:

Ahmedabad - 3314 8500/01, Chennai - 3967 7500, Cochin - 4012315, Coimbatore - 98942 19200, Indore - 4701830, Kolkata - 65009370/77, Mumbai - 3079 8200, New Delhi - 3312 0300/01, Pune - 3028 6000/05, Hyderabad - 6463 9640/41





Dealer's Stamp





MODEL NUMBER		EB-530 EB-520			
Projection Technology		RGB liquid crystal shutter projection sys	stem (3LCD)		
Specifications of	Main Parts	 			
LCD	Size	0.55" with MLA (D8)			
	Native Resolution	XGA			
Projection Lens	Type	No Optical Zoom / Focus (Manual)			
	F-Number	1.60			
	Focal Length	6.4mm			
	Zoom Ratio	1.0 - 1.35 (Digital Zoom)			
	Throw Ratio	0.55 - 0.74 (Wide - Tele)			
Lamp	Type	215W UHE	200W UHE		
	Life (Normal / Eco)*1	5,000 hours / 10,000 hours			
Screen Size (Proje					
Zoom: Wide / Zoon	· ·	50" - 108" [0.54 - 1.22 m] / 37" - 80" [0	0.54 - 1.22 ml		
Brightness*2	1. 100		7.04 N.22 Mj		
_	(Normal / Eco)	3,200lm / 1,800lm	2,700lm / 1,600lm		
White Light Output (Normal / Eco)		3,200lm 3,200lm	2,700lm		
Colour Light Output (Normal) Contrast Ratio		16,000:1	2,700III		
Internal Speaker(s	e)				
	9)	16W Monaural			
Sound Output Keystone Correct	ion	TOVV IVIOI laurai			
-	ion	.450 / .450			
Vertical / Horizontal		±15°/±15°			
Connectivity	D 0:4: 450%	0 (Dk)			
Analog RGB Input	D-Sub 15Pin	2 (Blue)			
	Composite	RCA x 1 (Yellow)			
Disital Issue 4	S-Video	1			
Digital Input	HDMI				
Audio Input	RCA (White/Red)	Yes			
	Stereo Mini Jack	2			
USB Input	USB Type A		amera, Wireless LAN, Firmware Update, Copy OSD Settings)		
	USB Type B		ol, Firmware Update, Copy OSD Settings)		
Control I/O	RS-232C	D-Sub 9pin x 1			
Video Output	Monitor Out	1			
Audio Output	Stereo Mini Jack	1			
Mic Input	Stereo Mini Jack	1			
Network	Wired LAN	RJ45 x 1 (100Mbps)			
	Wireless LAN	Optional (ELPAP07)			
Operating Temperature		5 - 35 °C <41 - 95 °F>			
Operating Altitude		0 - 3,000 m <0 - 9,843 ft>			
Direct Power On / Off		Yes			
Start-Up Period		Less than 7 seconds, Warm-up period: 30 seconds			
Cool Down Period		Instant Off			
Power Supply Voltage		100 - 240 V AC ±10%, 50/60 Hz			
Power Consumpt	ion (220 - 240V)				
Lamp On (Normal / Eco)		298W / 221W	278W / 219W		
Standby (Normal / Eco)		2.1W / 0.28W	2.1W / 0.28W		
Dimension Excluding Feet (D X W X H)		314.5 x 344 x 94 mm			
Weight		3.7kg			
Fan Noise (Normal / Eco)		37dB / 29dB	35 dB / 28 dB		

Supplied Accessories

Power Cable: 4.5m Remote Control: Yes, with Alkaline AA Battery Computer Cable (VGA Cable): 1.8 m Software CD-ROM

Optional Accessories

Spare Lamp: ELPLP87 Air Filter: ELPAF47 Soft Carrying Case: ELPKS66 Wireless LAN Unit: ELPAP07 Quick Wireless Connection USB Key: ELPAP09 ELPMB45 Short Throw Wall Mount

EB-530W / EB-520W



- 1 Lamp life will vary depending upon mode selected, environmental conditions and usage. Lamp brightness decreases over time.
- Colour brightness (colour light output) and white brightness (white light output) will vary depending on usage conditions. Colour light output measured in accordance with IDMS 15-4; white light output measured in accordance with ISO 21118.

© 2015 Epson India Pvt. Ltd. All Rights Reserved. Reproduction in part or in whole, without the written permission from Epson, is strictly prohibited.

EPSON and EXCEED YOUR VISION are registered trademarks of Seiko Epson Corporation.

All other product names and other company names used herein are for identification purposes only and are the trademarks or registered trademarks of their respective owners.

Epson disclaims any and all rights in those marks. Projected images shown herein are simulations. The actual product design and contents may vary. Specifications are subject to change without notice and may vary between countries. Please check with local Epson offices for more information.

Apple, iPad and iPhone are trademarks of Apple Inc., registered in the U.S. and other countries. App Store is a service mark of Apple Inc.

Android is a trademark of Google Inc.

Information correct as at April 2015

EPSON INDIA PVT. LTD.

12th Floor, The Millenia, Tower A, No.1,

Regional Offices:

Ahmedabad - 3314 8500/01, Chennai - 3967 7500, Cochin - 4012315, Coimbatore - 98942 Murphy Road, Ulsoor, Bangalore - 560 008.

19200, Indore - 4701830, Kolkata - 65009370/77, Mumbai - 3079 8200, New Delhi - 3312

19200, Indore - 4701830, Kolkata - 65009370/77, Mumbai - 3079 8200, New Delhi - 3312 0300/01, Pune - 3028 6000/05, Hyderabad - 6463 9640/41





